



On Sale

BCL 01

CLOUD COLLECTION

Design Wetstyle Design Lab





WETSTYLE.COM 1-888-536-9001 | Montréal, Canada Page 1



FEATURES

Handcrafted in Montreal, Canada

Two back rest inclines: seated and reclined

Integrated overflow

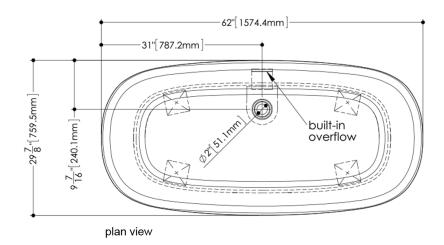
Soft toe touch drain

Plug & Bathe drain connection for quick install

TECHNICAL DETAILS

Width: 29.88"Length: 62"Height: 22.875"

• Weight: 133 lbs / 60 kg

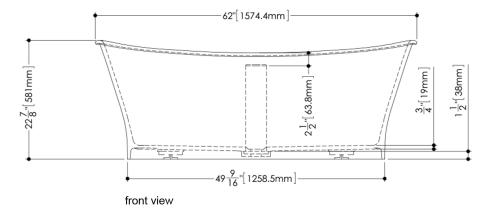


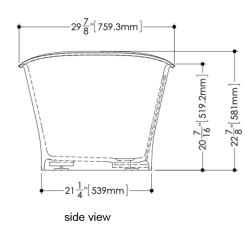
WETSTYLE Plug & Bathe™ overflow and drain connection system includes:

Soft-touch pop-up drain, for built-in overflow. Fits both 1-1/2" ABS drain waste and 1-1/2" tubular brass

1-1/2" ABS Direct vertical drain waste fitting (copper/brass option also available)

1-1/2" ABS 90° Elbow drain waste fitting (copper/brass option also available)





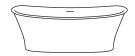
BCL 01

WETSTYLE cannot be held responsible for any technical errors and reserves the right to make revisions without notice. Approximate measurement. The manufacturer accepts ¼" (6.35mm) variance.

WETSTYLE.COM 1-888-536-9001 | Montréal, Canada Page 2



AVAILABLE CONFIGURATIONS



Freestanding

OPTIONS

Model

• BCL01 - Freestanding

Drain Overflow Trim Finish

- Brushed Nickel Drain No Trim Overflow (#BNNT)
- Brushed Nickel Drain and Overflow (#BN)
- Matte Black Drain No Trim Overflow (#MBNT)
- Matte Black Drain and Overflow (#MB)
- Polished Chrome Drain No Trim Overflow (#PCNT)
- Polished Chrome Drain and Overflow (#PC)
- Satin Brass Drain No Trim Overflow (#SBNT)
- Satin Brass Drain and Overflow (#SB)

CODES/STANDARDS APPLICABLES

IAPMO-ANSI Z124.1 IAPMO-ANSI Z124.3 CSA B 45.0 CSA B 45.4

Faucet area recommanded

Wall-mounted or floor-mounted

WETMAR BIO Finish

- White Matte (#MA)
- White True High Gloss (#GA)

Plumbing Connection

- Copper/Brass Connection local code dependant (#COP)
- Standard ABS Connection

WETSTYLE.COM 1-888-536-9001 | Montréal, Canada Page 3