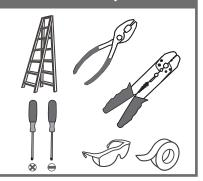


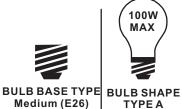
Installation Guide

For Styles NLC8603C, NLC8603BN and NLC8603EK

Tools Required



Light Source



3 BULBS REQUIRED **BULBS NOTINCLUDED**

$oldsymbol{\Delta}$ Warnings and Cautions

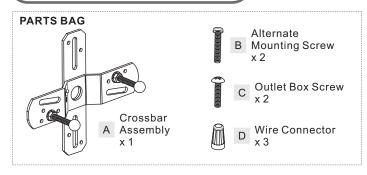
Turn off the electricity at the circuit breaker before installation. Consult a licensed electrician if in doubt about installation.

Turn off power to the fixture and allow the bulbs to cool before replacing.

Package Contents

Preparation: Identify and inspect all parts before beginning the installation.

Missing or damaged parts? Contact your original place of purchase.



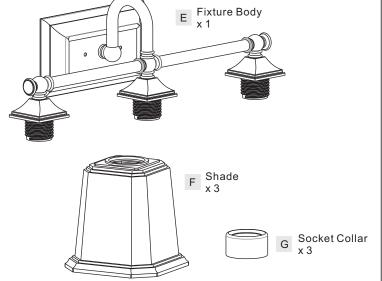
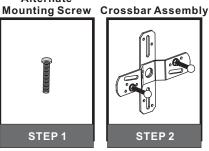
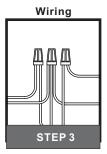


Table of **Contents**

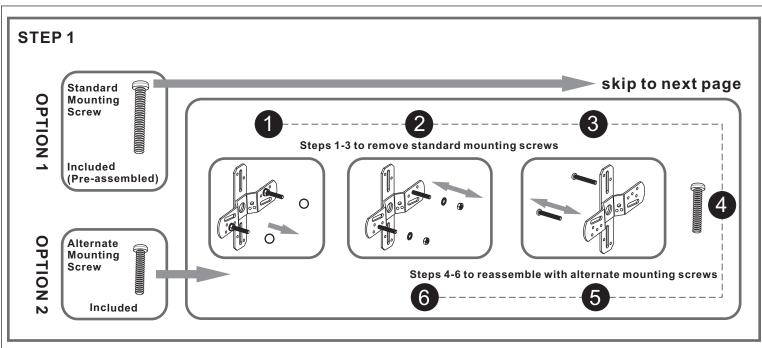


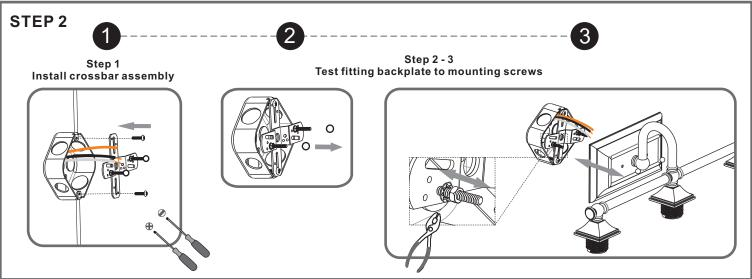


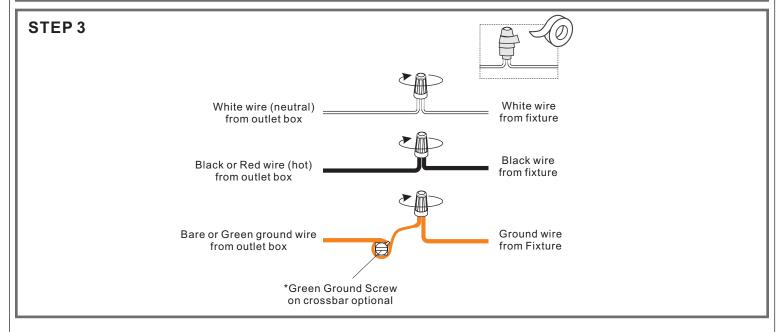




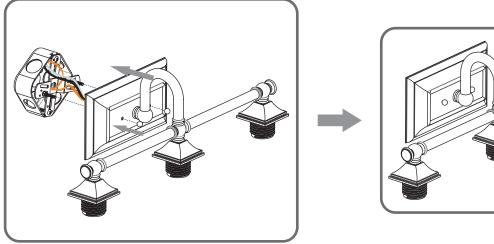








STEP 4



STEP 5

