

# SAFETY INFORMATION

IZEI

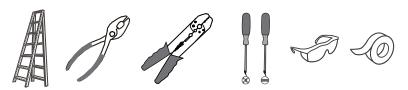
Please read and understand this entire manual before attempting to assemble, install or operate the product.

- WARNING
  - RISK OF ELECTRIC SHOCK Before beginning installation, turn off electricity at the circuit breaker box or the main fuse box.
- . RISK OF FIRE - Use bulbs specified by the markings and/or labels on the fixture.
- CAUTION

•

- For your safety, read instructions completely before beginning installation.
- If in doubt about electrical installation, consult a licensed electrician. •
- Turn off electricity to fixture before replacing the bulb(s).

#### **TOOLS REQUIRED**



#### **CARE AND MAINTENANCE**

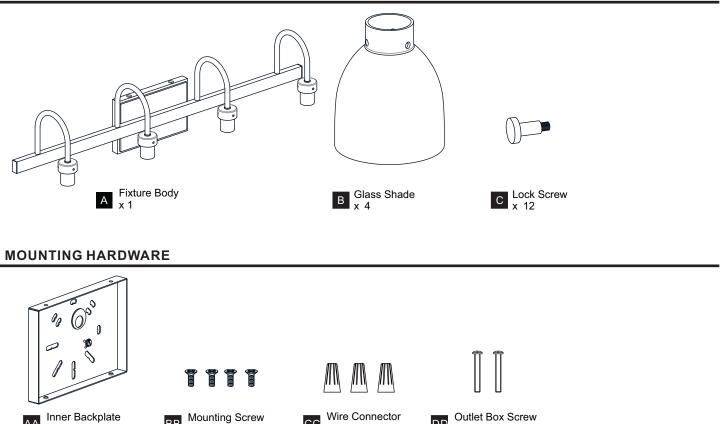
Wipe clean using soft, dry cloth or static duster. Always avoid using harsh chemicals and abrasives to clean fixture as they may damage • the finish.

If you need further assistance call Quoizel Customer Care at 1-800-645-3184 (9:00am - 5:00pm EST), or visit us on-line at www.quoizel.com.

### **PACKAGE CONTENTS**

AA

x 1



DD

x 2

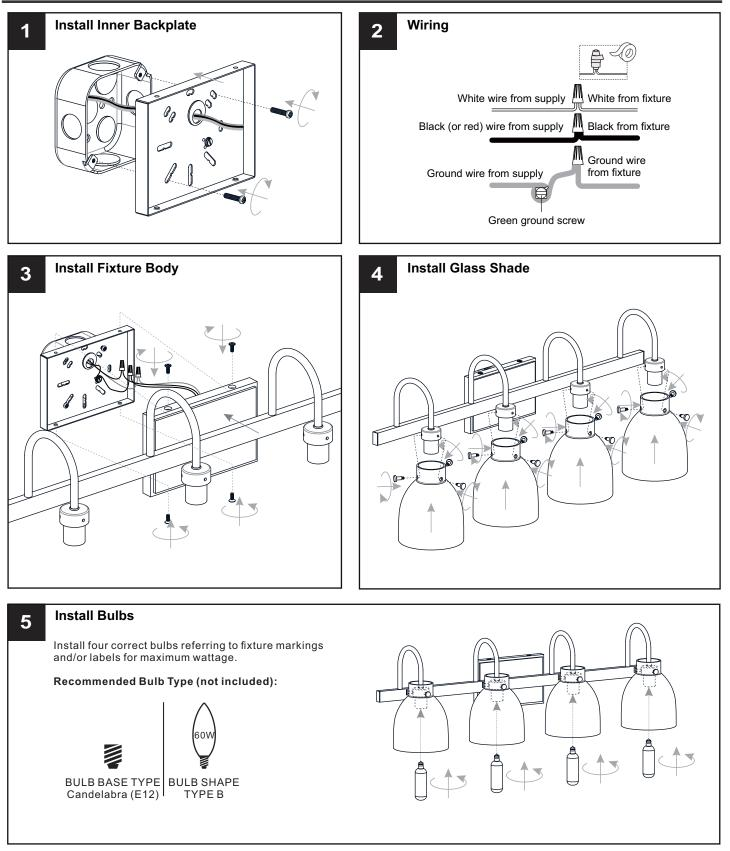
СС

x 3

BΒ

x 4

## INSTALLATION



Your installation is now complete! Restore electricity and save this sheet for future reference.