
### MELISSA 6636

#### DESIGNER COLLECTION

# HS

#### PVC SYSTEMS INCLUDE:

- 6 Fully directional adjustable PVC jets
- Anti-vortex safety suction
- Color matched system trim
- HydroOzone ozone sanitation system
- Rigid PVC piping
- Self draining pump and system
- Soft Touch electronic on/off control with 30-minute integral times
- 2.25 HP single speed pump
- Cable waste and overflow
- Requires 20 Amp Dedicated GFCI





Gentle radiuses and ample bathing room make the Melissa a classic tub with great functionality. With a narrow deck all around, this tub provides the maximum bath well for the size. Visit <a href="http://www.hydrosystem.com">http://www.hydrosystem.com</a> for more details on our options and accessories.





#### **OPTIONS**

- \* Colonial Grab Bars
- \* Linear Integral Waste and Overflow
- \* Chromatherapy-LED Lighting System
- Microban Antibacterial Protection
- Extra high density fiberglass
- Custom jet and pump locations
- Armrests available
- Flange molded
- Skirt
- Plated Metallic finish
- Additional directional swirling jets
- Swirling, Rotating, or Jumbo Jets

- Micro Therapy Jet
- Integral Waste and Overflow (circular)
- 1.5 HP Variable Speed Pump (digital temperature display optional)
- Electronic low water protection
- In-line heater
- Back Masseuse
- Neck Masseuse Pillow
- Hydro Fusion
- Hydro Coat
- Hydro Express quick ship

## MELISSA 6636

#### DESIGNER COLLECTION



#### As Shown:

Whirlpool option with standard jet location

#### FEATURES SHOWN:

- Jets
- Overflow location

#### ALSO AVAILABLE:

- Soaking tub only
- Thermal Air
  - Approx 65 injections
- Combo

#### SIZE:

66.36.20

#### WATER CAPACITY:

80 Gallons

#### WEIGHT:

75-115 Pounds

#### Drop-In Installation dimensions:

- (L)ength- 64"
- (W)idth- 34"
- (H)eight Finish- 18.75"

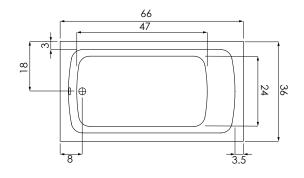
#### 3-WALL INSTALLATION DIMENSIONS:

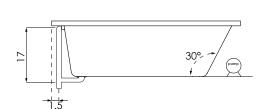
- (L)ength-66"
- (W)idth- 36"
- (L)edger- 19.25"



#### ACRYLIC TUB

- Acrylic models finished in 1/8" thick layer of deep lustrous acrylic
- Extra thick reinforced fiberglass
- Pre-wired pump on pump platform (standard pump location only)
- Integral E-Z level platform facilitates installation
- Tub must be set in a mortar base
- When adding linear option, p-trap is located directly below waste







#### CODES AND COMPLIANCES

Massachusetts code File no: P1-0614-491









