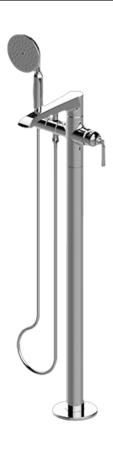


G-6857-LM47N



Information

- Floor-mount installation
- Aerated spout flow rate ~8 gpm @ 45 psi
- Handshower flow rate ≤ 1.5 max gpm
- 7-13/16" spout reach
- 34-5/16" approximate height
- Includes handshower with 59" spiral flexible hose
- Optional in-line pressure balancing valve G-1060





Product Features

- Floor-mount installation
- Aerated spout flow rate ~8 gpm
 @ 45 psi
- Handshower flow rate ≤ 1.5 max gpm
- 7-13/16" spout reach
- 34-5/16" approximate height
- Includes handshower with 59" spiral flexible hose
- Optional in-line pressure balancing valve G-1060

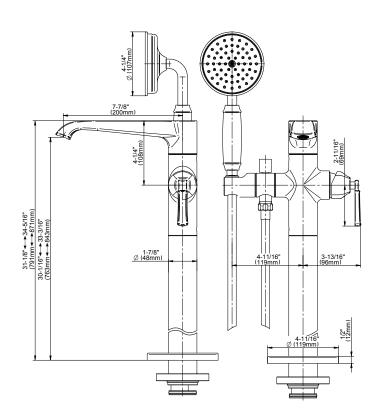
Available Finishes

- Polished Chrome G-6857-LM47N-PC
- Brushed Nickel G-6857-LM47N-BNi
- Polished Nickel G-6857-LM47N-PN
- Olive Bronze
 G-6857-LM47N-OB
- Unfinished Brass*
 G-6857-LM47N-UB*
- Gold*
 G-6857-LM47N-AU*
- Brushed Gold*G-6857-LM47N-BAU*

Warranty

Limited lifetime warranty

For complete warranty information go to https://www.graff-faucets.com/en/info/faqs



^{*} Special order finish- call for availability





Finishes



24K Gold





24K Brushed Brushed Brass Architectural Gold





PVD



Matte Black Olive Bronze Onyx PVD® Polished Brass



Black™



PVD



Brushed Nickel



Polished Chrome



Brushed Onyx



Polished Nickel



Brushed OR'osa PVD®



 $\mathsf{OR'osa}\;\mathsf{PVD} \\ \mathbb{8}$



Gunmetal



Unfinished **Brass**



Unfinished



Vintage Brushed BrassBrushed Brass



Architectural White





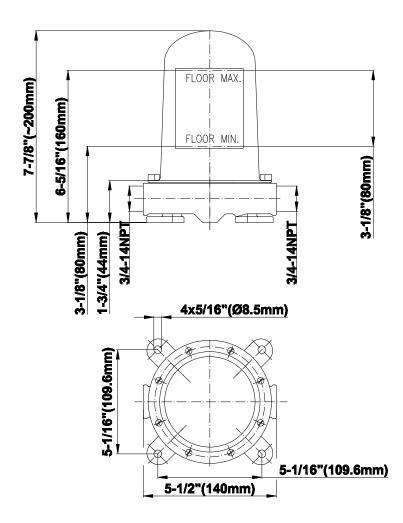
Product Features

- Mud guard displays minimum and maximum floor depth
- Rough can be installed in any orientation making it convenient to route pipes to the rough
- Trim can be rotated 360 degrees in any directions
- Averages 10 GPM with most trim

Warranty

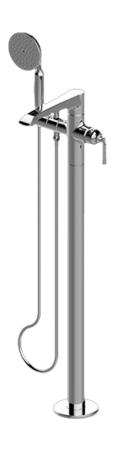
• Limited lifetime warranty

For complete warranty information go to http://www.graff-faucets.com/en/info/faqs





G-6857-LM47N



Information

- Floor-mount installation
- Aerated spout flow rate ~8 gpm @ 45 psi
- Handshower flow rate ≤ 1.5 max gpm
- 7-13/16" spout reach
- 34-5/16" approximate height
- Includes handshower with 59" spiral flexible hose
- Optional in-line pressure balancing valve G-1060

Finishes



Brushed BrassBrushed Brass

White





Product Features

- Floor-mount installation
- Aerated spout flow rate ~8 gpm
 @ 45 psi
- Handshower flow rate ≤ 1.5 max gpm
- 7-13/16" spout reach
- 34-5/16" approximate height
- Includes handshower with 59" spiral flexible hose
- Optional in-line pressure balancing valve G-1060

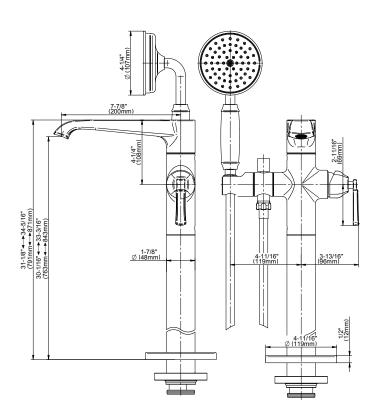
Available Finishes

- Polished Chrome G-6857-LM47N-PC
- Brushed Nickel
 G-6857-LM47N-BNi
- Polished Nickel
 G-6857-LM47N-PN
- Olive Bronze
 G-6857-LM47N-OB
- Unfinished Brass*
 G-6857-LM47N-UB*
- Gold*
 G-6857-LM47N-AU*
- Brushed Gold*
 G-6857-LM47N-BAU*

Warranty

Limited lifetime warranty

For complete warranty information go to https://www.graff-faucets.com/en/info/faqs



^{*} Special order finish- call for availability