






Model #	Description	Finishes	Roughing-In Dimensions
8888.093 	TOWNSEND® SLIP-ON DIVERTER TUB SPOUT • For 1/2" copper pipe • 6-1/2" length to center of spout outlet	.002 Polished Chrome .295 Polished Nickel (PVD) .278 Legacy Bronze .295 Satin Nickel (PVD)	
8888.098	TOWNSEND® DIVERTER TUB SPOUT • For 1/2" IPS connection • 6-1/2" length to center of spout outlet	.002 Polished Chrome .295 Polished Nickel (PVD) .278 Legacy Bronze .295 Satin Nickel (PVD)	
8888.017 	COPELAND® SLIP-ON BRASS DIVERTER TUB SPOUT • For 1/2" copper pipe • Metal Construction • 4-7/8" length to center of stream straightener	.002 Polished Chrome .224 Oil Rubbed Bronze .295 Satin Nickel (PVD)	
8888.094 	QUENTIN™ SLIP-ON DIVERTER TUB SPOUT • For 1/2" copper pipe • Metal Construction • 4-5/8" length to center of stream straightener	.002 Polished Chrome .224 Oil Rubbed Bronze .295 Satin Nickel (PVD)	
8888.054 	TROPIC® SLIP-ON DIVERTER TUB SPOUT • For 1/2" copper pipe • Metal Construction • 5-1/8" length to center of stream straightener.	.002 Polished Chrome .295 Satin Nickel (PVD)	
8888.009 	FLUENT™ DIVERTER TUB SPOUT • For 1/2" copper pipe • Metal Construction • 4-7/8" length to center of stream straightener	.002 Polished Chrome .224 Oil Rubbed Bronze .295 Satin Nickel (PVD)	
8888.022 	DELUXE 5-1/8" BRASS DIVERTER TUB SPOUT • 1/2" IPS Connection • All Brass Construction	.002 Polished Chrome .295 Satin Nickel (PVD)	